
Installation instructions for the CTCSS Board



How to add CTCSS in SR-94HPC

1. Remove R254/R255 as show in the photo:


Tips on removing the SMT resistors




2. Remove this 2 screws but keep them for next steps



3. Install 2 copper pillar:



4. Insert the CTCSS Plug





5. Screw into the copper pillar:

